Umwelt 🌍 Bundesamt



CERTIFICATE

of Product Conformity (QAL1)

Certificate No.: 0000081158 01

Certified AMS:	D-R 909 for dust	
Manufacturer:	DURAG GmbH Kollaustr. 105 22453 Hamburg Germany	1

Test Institute: TÜV Rheinland Energy & Environment GmbH

This is to certify that the AMS has been tested and found to comply with the standards EN 15267-1 (2009), EN 15267-2 (2009), EN 15267-3 (2007) as well as EN 14181 (2014).

Certification is awarded in respect of the conditions stated in this certificate (this certificate contains 7 pages). The present certificate replaces certificate 0000081158_00 dated 5 September 2023.



Publication in the German Federal Gazette (BAnz) of 10 May 2024

German Environment Agency

Dessau, 12 June 2024

Inal

Dr. Marcel Langner Head of Section II 4

Suitability Tested EN 15267 QAL1 Certified Regular Surveillance

www.tuv.com ID 0000081158

> This certificate will expire on: 9 May 2029

TÜV Rheinland Energy & Environment GmbH Cologne, 11 June 2024

PALS

ppa. Dr. Peter Wilbring

www.umwelt-tuv.eu	TÜV Rheinland Energy & Environment GmbH
tre@umwelt-tuv.eu	Am Grauen Stein
Tel. + 49 221 806-5200	51105 Köln

Test institute accredited to EN ISO/IEC 17025 by DAkkS (German Accreditation Body). This accreditation is limited to the accreditation scope defined in the enclosure to the certificate D-PL-11120-02-00.

info@gal.de

page 1 of 7



Certificate: 0000081158_01 / 12 June 2024



Test report: Initial certification: Expiry date: Publication: EuL/21255596/C dated 29 September 2023 2 August 2023 9 May 2029 BAnz AT 10.05.2024 B7, chapter I No. 2.2

Approved application

The tested AMS is suitable for use at plants according to Directive 2010/75/EC, chapter III (combustion plants / 13th BImSchV:2021), chapter IV (waste incineration plants / 17th BImSchV:2021), Directive 2015/2193/EC (44th BImSchV:2022), TA Luft:2021, 30th BImSchV:2019 and 27th BImSchV:2013. The measured ranges have been selected so as to ensure as broad a field of application as possible.

The suitability of the AMS for this application was assessed on the basis of a laboratory test and a twelve month field test at a power plant.

The AMS is approved for an ambient temperature range of -40°C to 60 °C.

The notification of suitability of the AMS, performance testing and the uncertainty calculation have been effected on the basis of the regulations applicable at the time of testing. As changes in legal provisions are possible, any potential user should ensure that this AMS is suitable for monitoring the emission limit values relevant to the application.

Any potential user should ensure, in consultation with the manufacturer, that this AMS is suitable for the installation at which it will be installed.

Note

The legal regulations mentioned correspond to the current state of legislation during certification. Each user should, if necessary, in consultation with the competent authority, ensure that this AMS meets the legal requirements for the intended use. In addition, it cannot be ruled out that legal regulations governing the use of a measuring device for emission monitoring may change during the lifetime of the certificate.

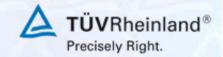
Basis of the certification

This certification is based on:

- Test report EuL/21255596/C dated 29 September 2023 of TÜV Rheinland Energy GmbH
- Suitability announced by the German Federal Environment Agency (UBA) as the relevant body
- The ongoing surveillance of the product and the manufacturing process

Umwelt 🎧 Bundesamt

Certificate: 0000081158_01 / 12 June 2024



Publication in the German Federal Gazette: BAnz AT 10.05.2024 B7, chapter I No. 2.2, Announcement by UBA dated 19 March 2024:

AMS designation:

D-R 909 for Dust

Manufacturer:

DURAG GmbH, Hamburg, Germany

Field of application:

For plants requiring official approval and for plants according to the 27th BlmSchV

Measuring ranges during the performance test:

Component	Certification range	Supplementary measurement ranges			Unit
Dust	0 - 7.5	0 - 15	0 - 45	0 - 100	mg/m³

Software version:

D-R 909: 01.04R0590 D-ISC: 02.02R0073 D-ESI: 01.11R0018

Restrictions:

none

Notes:

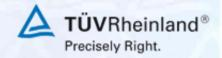
- 1. The maintenance interval is six months.
- 2. The measuring system is usually operated and controlled using the D-ESI 100 software, which is run on a Windows PC. Alternatively, an universal operating unit (D-ISC 100) can be used.
- 3. The measuring system also fulfils the minimum requirements in the temperature range from -40 °C to +60 °C.
- 4. The suitability of the measuring system for use in installations with significantly fluctuating flue gas velocities must be assessed on site when checking for correct installation.
- 5. Supplementary test (extension of the maintenance interval) with regard to the announcement of the Federal Environment Agency of 5 July 2023 (BAnz AT 02.08.2023 B7, Chapter I Number 1.2).

Test institute:

TÜV Rheinland Energy GmbH, Cologne Report No.: EuL/21255596/C dated 29 September 2023



Certificate: 0000081158_01 / 12 June 2024



Certified product

This certificate applies to automated measurement systems conforming to the following description:

The D-R 909 measuring device is an extractive dust measuring system whose sampling probe is placed directly in the flue gas stream and continuously extracts gas from it through the probe tip. The gas flows through the probe, is heated in the process and then diluted with air. The sample gas prepared in this way is passed through the measuring cell. There, the sample gas is surrounded by purge air. This ensures that the sample gas flows directly through the measuring cell and is not dispersed within it. This creates a clearly defined measuring cell according to the scattered light principle. The dust particles contained in the sample gas scatter the laser light in the forward direction onto a photodiode, which measures the intensity of the scattered light. From this, the measuring system calculates the dust concentration. In addition to the dilution air and the purge air, the supply unit also provides the so-called propellant air. This ensures that the sample gas is directed back into the duct through the probe flange after leaving the measuring cell.

The measuring system is usually operated and controlled using the D-ESI 100 software, which runs on a Windows PC. Alternatively, an universal operating unit (D-ISC 100) can be used for this purpose.

A sample gas flow is taken from the stack. According to the set operating parameters, this is mixed with dilution air, if necessary, and then heated in the probe heater. The sample gas prepared in this way is fed to the dust measurement. To prevent contamination of the optical interfaces, the dust measurement is supplied with purge air. This is branched off from the motive air mass flow and the required purge air temperature is ensured by the associated conditioning.

The conveyance of the sample gas mass flow through the dust measurement and its return to the stack is made possible by the ejector. This is driven by a motive air mass flow, which is also heated to prevent condensation.

The scattered light cell installed in the D-R 909 diverts a partial beam from the laser beam via the double reflection of the light at the boundary surfaces of a prism and guides it past the measuring volume to a second photodiode. Both light beams (measurement and reference light) pass through the same optical interfaces (window and lens).

This reference light beam is used to measure and compensate for possible contamination of the optical interfaces. At the same time, it is used for reference point measurement, with the laser power then being attenuated. The zero point measurement is realized with the D-R 909 by the transition of the extraction system into the backflush mode. The scattered light then measured corresponds to the zero point signal.

Linearity testing/feeding of reference material is realized by introducing externally traceable calibrated optical filters of different transmittances into the laser beam of the scattered light cell.

The D-R 909 is equipped with an automatic sensor check. The following control measurements are carried out one after the other and in the sequence shown: Contamination measurement, zero point measurement, reference point measurement and background light correction.

Umwelt 🍞 Bundesamt

Certificate: 0000081158_01 / 12 June 2024



Automated execution takes place when the automatic control cycle is activated. The interval for the automatic control cycle can be set as required.

The reference light beam is used to check compensation for possible contamination of the optical interfaces.

The measuring system consists of two main components, a measuring unit "D-R 909 M" and a supply unit "D-R 909 SU". Both are installed on the outside of the channel, with the sampling probe of the measuring unit projecting into the channel. There it takes samples from the passing gas for measuring the dust concentration contained in the gas.


The measuring unit contains the components probe incl. probe heating, dust measurement, dilution air heating, purge air preparation, motive air heating and ejector. The supply unit includes the components dilution air compressor, driving air compressor, filter and power supply. Both units are connected via hose connections for gas supply and cable connections for power supply and data transmission.

The measuring system consists of the following components:

- Measuring unit contains the components probe (including probe heating, dust measurement, dilution heating, purge air preparation, motive air heating and ejector)
- Supply unit includes the components dilution air compressor, driving air compressor, filter and power supply
- Hose connections between the measuring units
- Windows PC with D-ESI 100 software or D-ISC 100 operating unit



Certificate: 0000081158_01 / 12 June 2024



General notes

This certificate is based upon the equipment tested. The manufacturer is responsible for ensuring that on-going production complies with the requirements of the EN 15267. The manufacturer is required to maintain an approved quality management system controlling the manufacture of the certified product. Both the product and the quality management systems shall be subject to regular surveillance.

If a product of the current production does not conform to the certified product, TÜV Rheinland Energy & Environment GmbH must be notified at the address given on page 1.

A certification mark with an ID-Number that is specific to the certified product is presented on page 1 of this certificate. This certification mark may be applied to the product or used in advertising materials for the certified product.

This document as well as the certification mark remains property of TÜV Rheinland Energy & Environment GmbH. With revocation of the publication the certificate loses its validity. After the expiration of the certificate and on requests of the TÜV Rheinland Energy & Environment GmbH this document shall be returned and the certificate mark must not be employed anymore.

The relevant version of this certificate and its expiration is also accessible on the internet: **<u>gal1.de</u>**.

History of documents

Certification of D-R 909 is based on the documents listed below and the regular, continuous monitoring of the Quality Management System of the manufacturer:

Initial certification according to EN 15267

Certificate No. 0000081158_00: 5 September 2023 Expiry date of the certificate: 1 August 2028 Test report: 936/21255596/B dated 10 February 2023 TÜV Rheinland Energy GmbH Publication: BAnz AT 02.08.2023 B7, chapter I number 1.2 UBA announcement dated 5 July 2023

Supplementary testing according to EN 15267

Certificate No. 0000081158_01: 12 June 2024 Expiry date of the certificate: 9 May 2029 Test report: EuL/21255596/C dated 29 September 2023 TÜV Rheinland Energy GmbH Publication: BAnz AT 10.05.2024 B7, chapter I number 2.2 UBA announcement dated 19 March 2024



Certificate: 0000081158_01 / 12 June 2024



Calculation of overall uncertainty according to EN 14181 and EN 15267-3

Measuring system				
Manufacturer	Durag			
AMS designation	D-R909			
Serial number of units under test	1304751/1304752			
Measuring principle	Forward scattering (Extractive)			
Test report	EuL/21255596/C	EuL/21255596/C		
Test laboratory	TÜV Rheinland			
Measured component	Dust			
Certification range	0 - 7.5 mg/m ³			
Calculation of the combined standard uncertainty				
Tested parameter		U ²		
	u _D 0.114 mg/m ³	0.013 (mg/m ³) ²		
Lack of fit	u _{lof} 0.006 mg/m ³	0.000 (mg/m ³) ²		
Zero drift from field test	u _{d.z} -0.048 mg/m ³	0.002 (mg/m ³) ²		
Span drift from field test	u _{d.s} -0.039 mg/m ³	0.002 (mg/m ³) ²		
Influence of ambient temperature at span	u _t 0.058 mg/m ³	0.003 (mg/m ³) ²		
Influence of supply voltage	u _v 0.006 mg/m ³	0.000 (mg/m ³) ²		
Influence of sample gas flow	u _n 0.300 mg/m³	0.090 (mg/m ³) ²		
Uncertainty of reference material at 70% of certification range	u _{rm} 0.061 mg/m ³	0.004 (mg/m ³) ²		
* The larger value is used :				
"Repeatability standard deviation at set point" or				
"Standard deviation from paired measurements under field conditions"				
Combined standard uncertainty (u _c)	$u_{c} = \sqrt{\sum (u_{max,i})^{2}}$	0.34 mg/m ³		
Total expanded uncertainty	$U = u_c * k = u_c * 1.96$	0.66 mg/m ³		
Relative total expanded uncertainty	U in % of the ELV 5 mg/m ³	13.2		
Requirement of 2010/75/EU	U in % of the ELV 5 mg/m ³	30.0		
Requirement of EN 15267-3	U in % of the ELV 5 mg/m ³	22.5		